

# Update on Family and Self Exclusion Statistics as at 31 Oct 2012



### Casino Exclusions

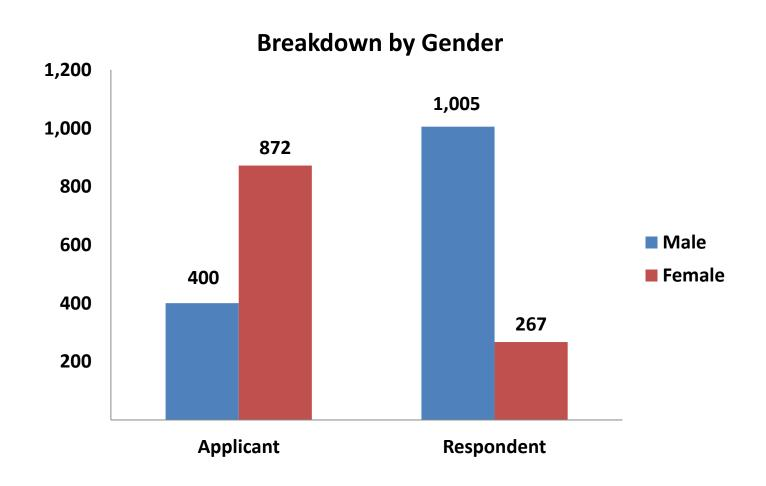
(as at 31 Oct 2012)

- Total number of exclusions: 130,131
  - Family exclusion orders issued: 1,272\*
  - Self exclusion: 85,374 active self-exclusions,
    - Singaporeans and PRs: 9,497 (11.1%)
    - Foreigners: 75,877 (88.9%)
  - Third-party exclusions: 43,485



<sup>\*</sup> Family exclusion option has been available since Apr 2009.

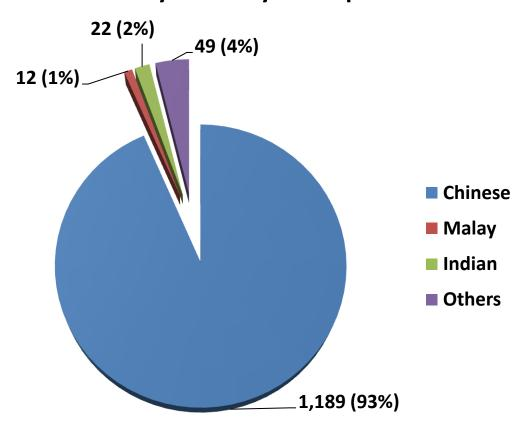








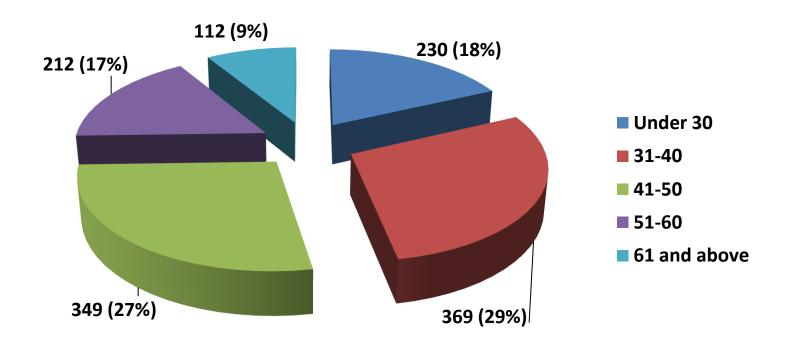
#### **Breakdown by Ethnicity of Respondents**







#### **Breakdown by Age of Respondents**









#### **APPLICANT**

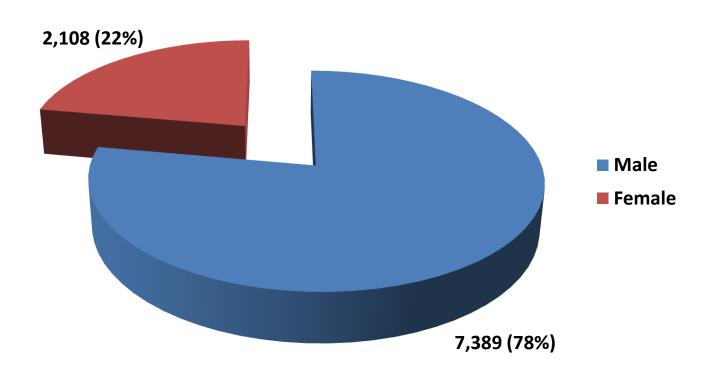
|         | Husband | Wife | Parent | Child | Sibling |
|---------|---------|------|--------|-------|---------|
| Husband |         | 395  |        |       |         |
| Wife    | 95      |      |        |       |         |
| Parent  |         |      |        | 228   |         |
| Child   |         |      | 280    |       |         |
| Sibling |         |      |        |       | 274     |





## Active Self Exclusions (Locals)

#### **Breakdown by Gender**

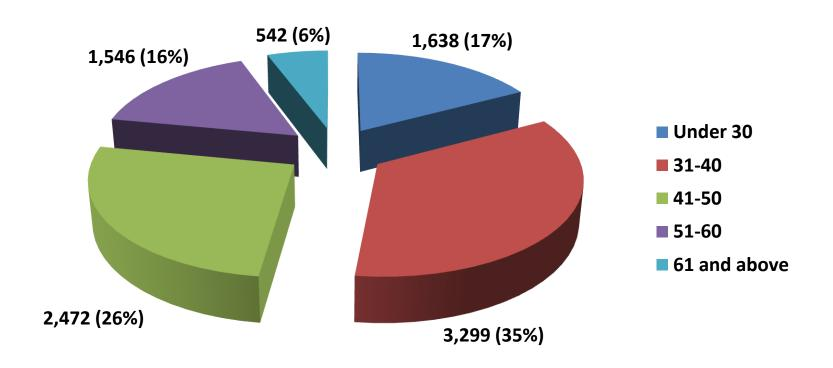






### Active Self Exclusions (Locals)

#### **Breakdown by Age**

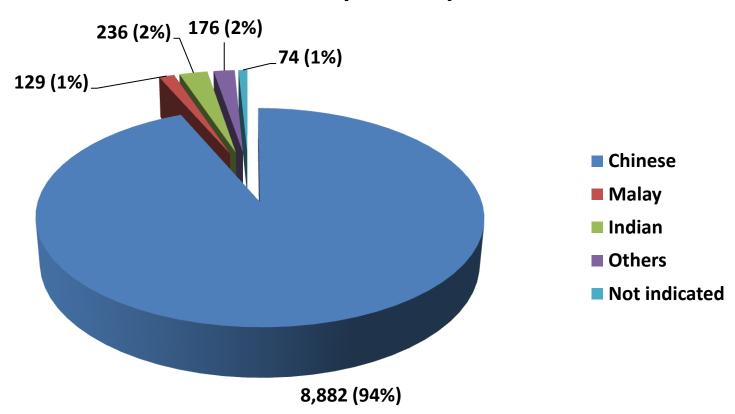






### Active Self Exclusions (Locals)

#### **Breakdown by Ethnicity**

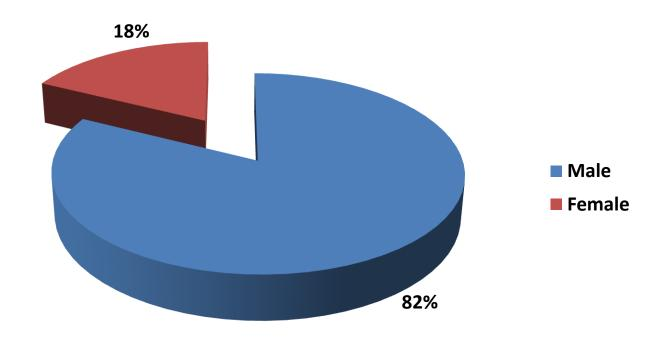






## Active Self Exclusions (Foreigners)

#### **Breakdown by Gender**







## Active Self Exclusions (Foreigners)

#### **Breakdown by Age**

