

Update on Family and Self Exclusion statistics as at 31 Jan 2012



Casino Exclusions

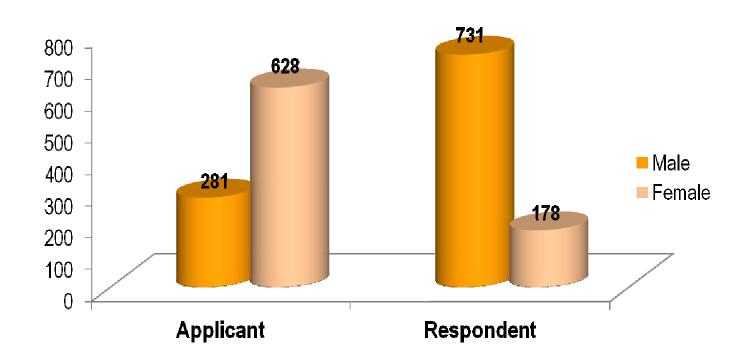
- As at 31 Jan 2012, 72,515 persons were excluded by NCPG from entering the local casinos
- Since family exclusion orders were made available (April 2009), NCPG has issued 909 orders.
- There are 42,722 active self-exclusions, of which 17.6% (7,530) were Singaporeans and PRs and 82.4% (35,192) were Foreigners.
- There are 28,884 third party exclusions.





Breakdown of Family Exclusions (Locals)

Breakdown by Gender

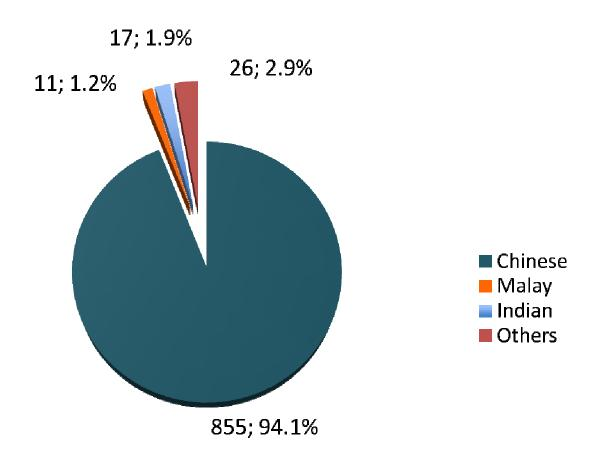






Breakdown of Family Exclusions (Locals)

Breakdown by Ethnicity

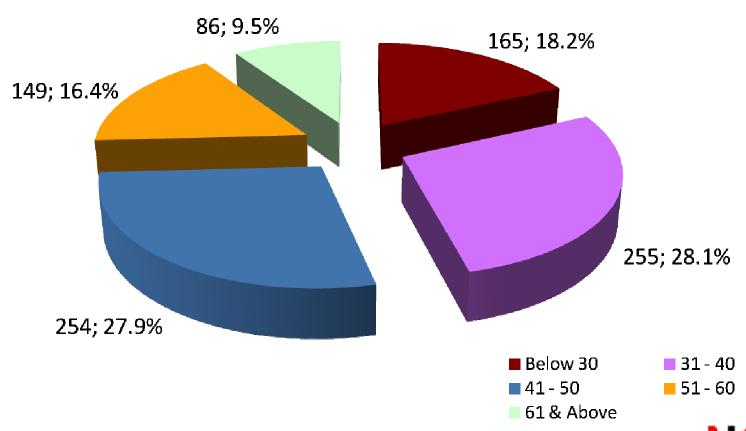






Breakdown of Family Exclusions (Locals)

Breakdown by Age of Respondents







RESPONDENT

Breakdown of Family Exclusions (Locals)

APPLICANT

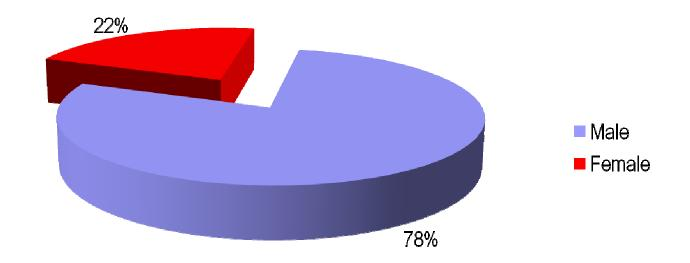
	Husband	Wife	Parent	Child	Sibling
Husband		289			
Wife	69				
Parent				152	
Child			207		
Sibling					192





Active Self Exclusions (Locals)

Active Self-Exclusions (Singaporeans & PRs) Breakdown by Gender

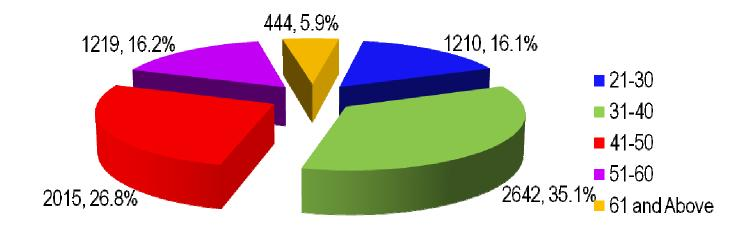






Active Self Exclusions (Locals)

Breakdown by Age

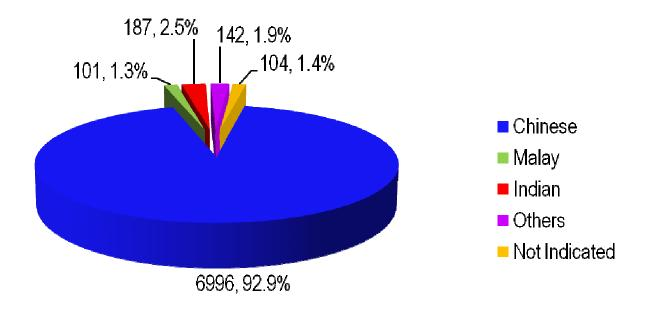






Active Self Exclusions (Locals)

Breakdown by Ethnicity

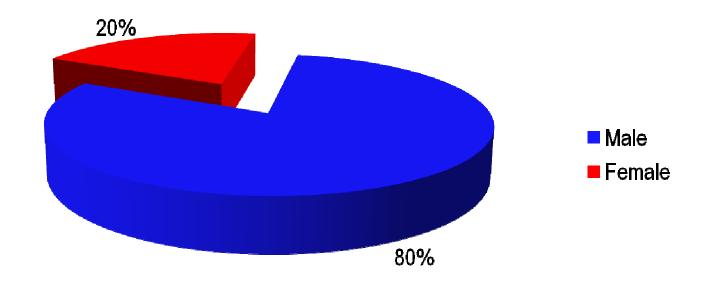






Active Self Exclusions (Foreigners)

Breakdown by Gender







Active Self Exclusions (Foreigners)

Breakdown by Age

