

# Update on Family and Self Exclusion statistics as at 31 Dec 2012



### Casino Exclusions

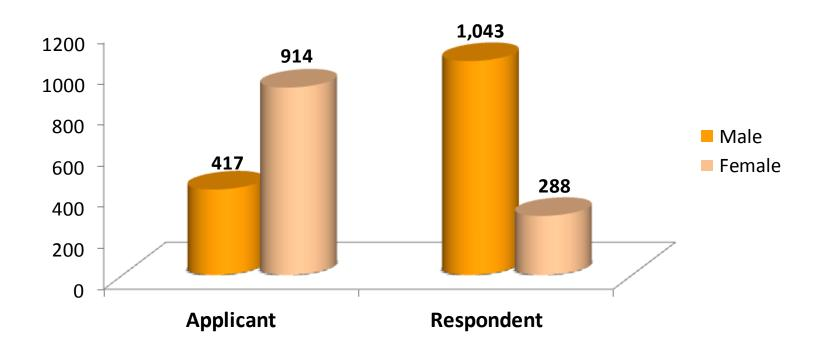
(as at 31 Dec 2012)

- Total number of exclusions: 136,622
  - Family exclusion orders issued: 1,331\*
  - Self exclusion: 92,123 active self-exclusions,
    - Singaporeans and PRs: 9,843 (10.7%)
    - Foreigners: 82,280 (89.3%)
  - Third-party exclusions: 43,168
- Family exclusion option has been available since Apr 2009.





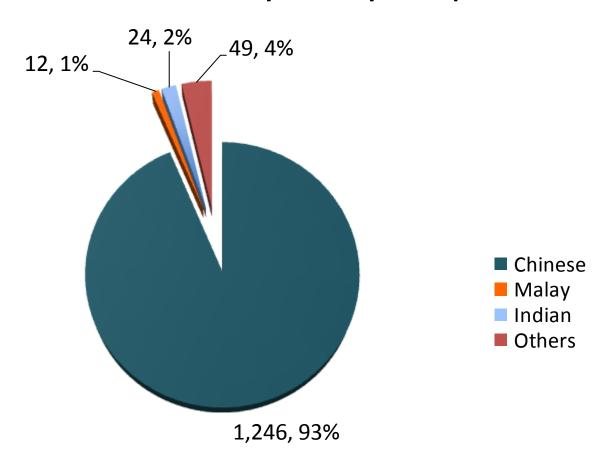
#### **Breakdown by Gender**







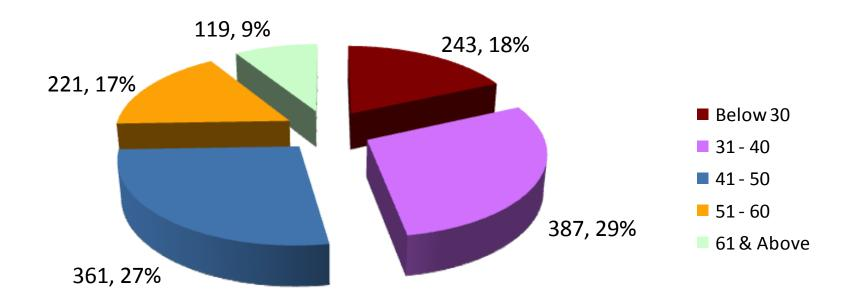
#### **Breakdown by Ethnicity of Respondents**







#### **Breakdown by Age of Respondents**









#### **APPLICANT**

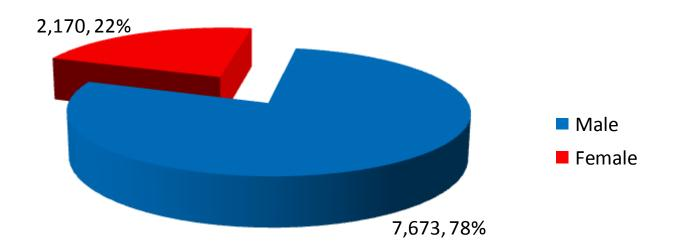
	Husband	Wife	Parent	Child	Sibling
Husband		408			
Wife	98				
Parent				239	
Child			296		
Sibling					290





## Active Self Exclusions (Locals)

#### **Breakdown by Gender**

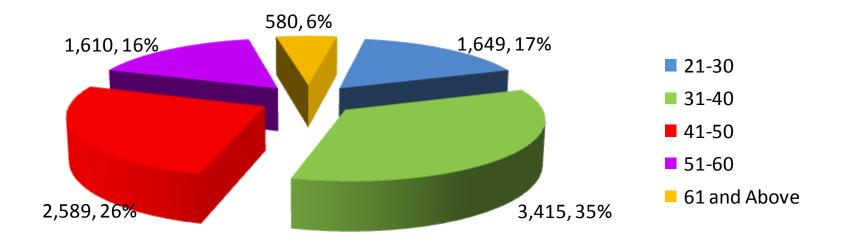






## Active Self Exclusions (Locals)

#### **Breakdown by Age**

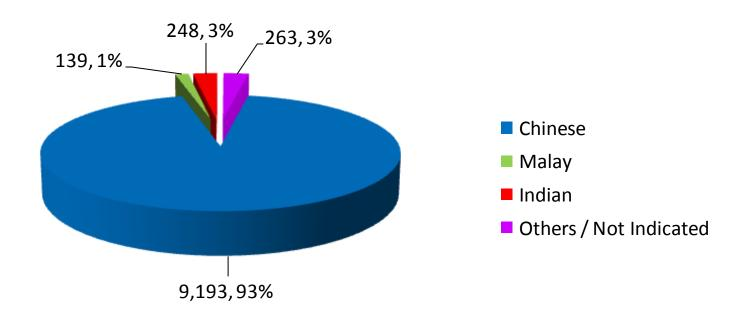






### Active Self Exclusions (Locals)

#### **Breakdown by Ethnicity**

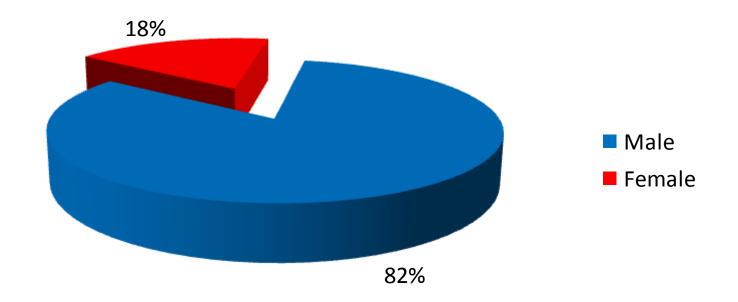






## Active Self Exclusions (Foreigners)

#### **Breakdown by Gender**







## Active Self Exclusions (Foreigners)

#### **Breakdown by Age**

