

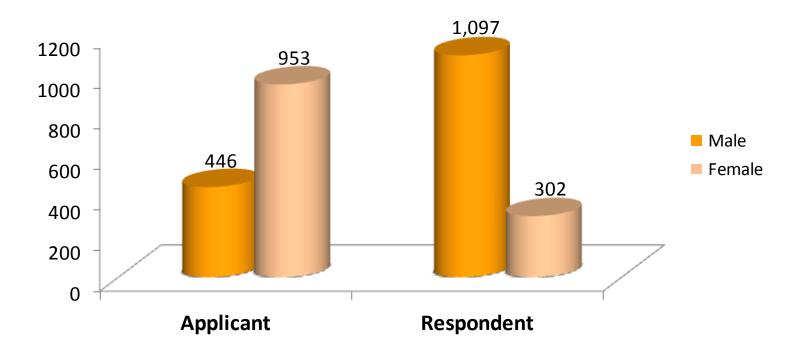
## Update on Family and Self Exclusion statistics as at 31 Mar 2013

### Casino Exclusions (as at 31 Mar 2013)

- Total number of exclusions: 148,141
  - Family exclusion orders issued: 1,399\*
  - Self exclusion: 103,223 active self-exclusions,
    Singaporeans and PRs: 10,479 (10.2%)
    - Foreigners: 92,744 (89.8%)
  - Third-party exclusions: 43,519
- \* Family exclusion option has been available since Apr 2009.

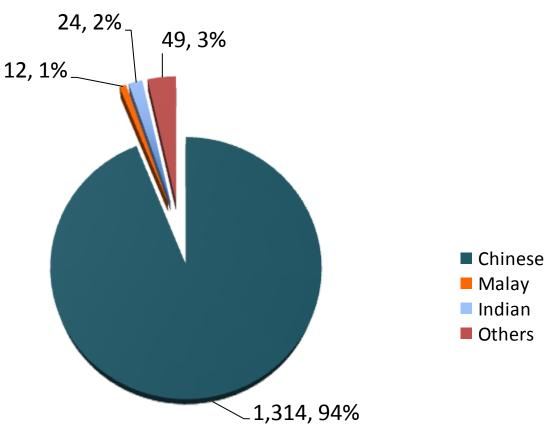


#### **Breakdown by Gender**



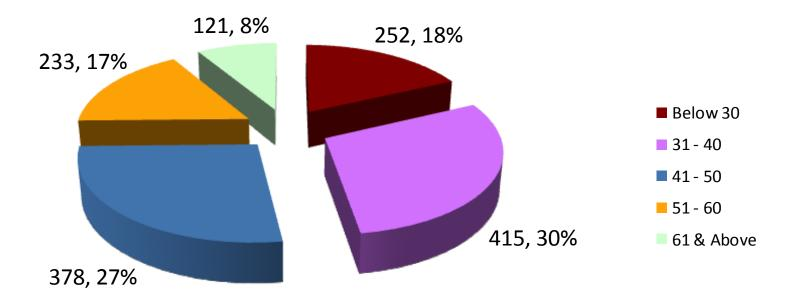


#### **Breakdown by Ethnicity of Respondents**





#### Breakdown by Age of Respondents





#### APPLICANT

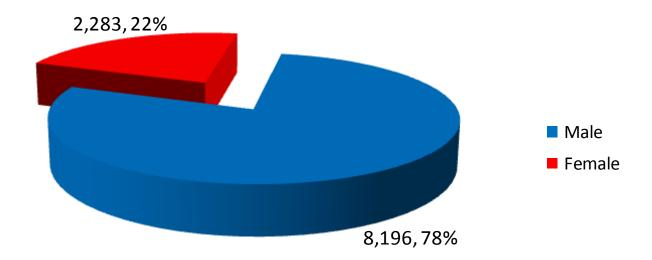
	Husband	Wife	Parent	Child	Sibling
Husband		439			
Wife	110				
Parent				248	
Child			307		
Sibling					295



RESPONDENT



#### **Breakdown by Gender**

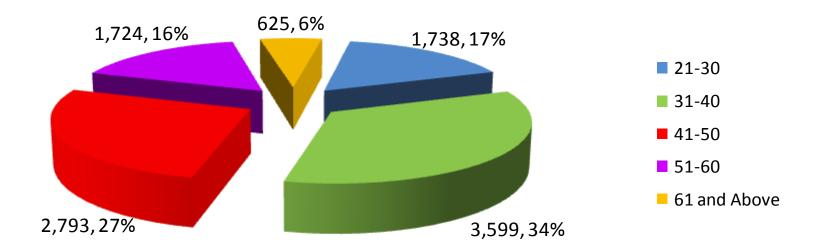




Data as at 31 Mar 2013

## Active Self Exclusions (Locals)

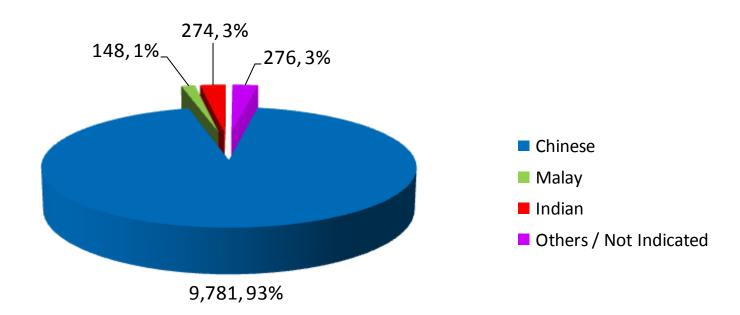
#### **Breakdown by Age**





## Active Self Exclusions (Locals)

#### **Breakdown by Ethnicity**

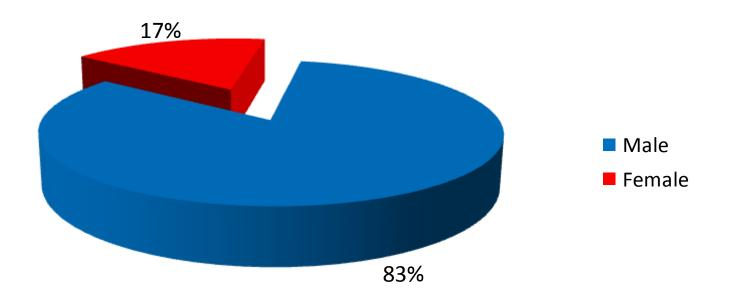




Data as at 31 Mar 2013

## Active Self Exclusions (Foreigners)

#### **Breakdown by Gender**





## Active Self Exclusions (Foreigners)

#### Breakdown by Age

